Chemical Science



EDGE ARTICLE

View Article Online
View Journal | View Issue



Cite this: Chem. Sci., 2015, 6, 7150

Received 26th August 2015 Accepted 14th September 2015

DOI: 10.1039/c5sc03174e

www.rsc.org/chemicalscience

Reversible [4 + 2] cycloaddition reaction of 1,3,2,5-diazadiborinine with ethylene†

Di Wu,^a Rakesh Ganguly,^b Yongxin Li,^b Sin Ni Hoo,^a Hajime Hirao*^a and Rei Kinjo*^a

Under ambient conditions, a [4 + 2] cycloaddition reaction of 1,3,2,5-diazadiborinine 1 with ethylene afforded a bicyclo[2,2,2] derivative 2, which was structurally characterized. The cyclization process was found to be reversible, and thus retro-[4 + 2] cycloaddition reproduced 1 quantitatively, concomitant with the release of ethylene. Compound 1 reacted regio-selectively and stereo-selectively with styrene derivatives and norbornene, respectively, and these processes were found to be reversible too. Computational studies determined the reaction pathways which were consistent with the regio-selectivity observed in the reaction of styrene, and the reaction was suggested to be essentially concerted but highly asynchronous.

Introduction

Reversible coordination processes between a metal center and olefins are of paramount significance in transition metal catalysis. The labile yet attractive metal-olefin interactions can be accounted for by the Dewar–Chatt–Duncanson model; this model rationalizes, for example, the bonding mode in Zeise's salt $[\text{Cl}_3\text{Pt}(\eta^2\text{-}\text{C}_2\text{H}_4)]\text{K}, in which the donation of π-electrons from ethylene to an unoccupied d-orbital of the metal and π-backdonation of d-electrons from the metal to the π^*-orbital of ethylene occur concurrently. Such simultaneous donoracceptor interactions give unique chemical properties to transition metal complexes.$

In recent years, it has been amply demonstrated that main group elements can behave as transition metals, *e.g.*, in unique activation reactions of ethylene as well as other olefins where several systems were found to bind to olefins reversibly (Fig. 1). In 2009, Power *et al.* reported a cycloaddition reaction of distannyne Ia with two equivalents of ethylene, which afforded a bicycle[2.2.0] derivative Ib. Remarkably, Ib readily released ethylene molecules *via* thermal retro-cycloaddition under reduced pressure or upon standing at 25 °C, to reproduce Ia. Kato, Baceiredo, and co-workers demonstrated that ethylene could be incorporated onto phosphonium sila-ylide, giving rise to silirane IIb. The formation of IIb depended on the ethylene

pressure, and indeed, **IIb** reverted to **IIa** after a decrease in ethylene pressure. Recently, Tuononen and Power *et al.* reported the reversible binding of ethylene to two-coordinate acyclic silylene **IIIa** under ambient conditions, which generated sililane **IIIb** with a tetra-coordinate silicon atom. ¹⁰ Very recently, Tokitoh and Sasamori *et al.* reported that 1,2-digermacyclobutene

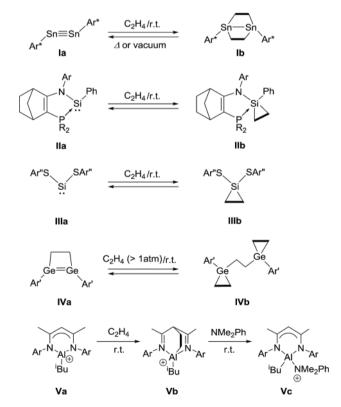


Fig. 1 Examples of reversible cycloaddition reactions between main group compounds and ethylene.

^aDivision of Chemistry and Biological Chemistry, School of Physical and Mathematical Sciences, Nanyang Technological University, Singapore 637371, Singapore. E-mail: rkinjo@ntu.edu.sg; hirao@ntu.edu.sg

^bNTU-CBC Crystallography Facility, Nanyang Technological University, Singapore 637371, Singapore

[†] Electronic supplementary information (ESI) available: Experimental and calculation details, and crystallographic information for 2, 4a, 4b, 4d, and 6. CCDC 1418724–1418728. For ESI and crystallographic data in CIF or other electronic format see DOI: 10.1039/c5sc03174e

Edge Article Chemical Science

IVa underwent sequestration of two ethylene molecules to produce **IVb**.¹¹ Retro-conversion of **IVb** to **IVa** was observed by reducing the ethylene pressure. In these reactions, the formation of the cycloadducts is inferred to involve a [1 + 2] interaction between the heavier group 14 element center and the C=C bond of ethylene in the initial step. With a group 13 compound, Jordan *et al.* reported that the cationic aluminum β-diketiminate derivative **Va** and ethylene underwent a [4 + 2] cycloaddition reaction, yielding the cycloadduct **Vb**, which was characterized only by NMR spectroscopy. Although **Vb** did not release ethylene even under vacuum, the addition of *N*,*N*-dimethylaniline to a solution of **Vb** allowed ethylene elimination concomitant with the formation of **Vc** at room temperature. Additive-free reversible [4 + 2] cyclization between a 6π -compound and ethylene still remains highly challenging. 13

Recently, we reported the preparation of aromatic 1,3,2,5-diazadiborinine 1,14a which formally involves a neutral tricoordinate boron center surrounded by eight electrons.5a,14b-h Preliminary studies indicated the unique reactivity of 1 toward unsaturated compounds such as carbon dioxide, forming bicyclo[2.2.2] derivatives, which prompted us to investigate the reactions of 1 with ethylene and other non-activated olefins in detail. Herein, we report the reversible cycloaddition reactions of 1 with various alkenes. We also describe the single-crystal X-ray diffraction analysis of the cycloadducts, kinetic experiments, and computational studies.

Results and discussion, experimental

Reaction of 1 with ethylene

Ethylene was introduced into a benzene solution of 1 at 1 bar and the reaction mixture was stirred at ambient temperature for 3 h. After the removal of benzene and ethylene in vacuo, compound 2 was obtained as a white power in 97% yield (Scheme 1). In the 11B NMR spectrum of 2, two peaks were detected at -16.0 ppm and 1.6 ppm that are shifted upfield with respect to those (7.3 ppm and 24.9 ppm) for the corresponding boron atoms in 1.14 Recrystallization from a saturated benzene solution at room temperature afforded single crystals of 2, and the solid-state structure was confirmed by X-ray diffraction analysis (Fig. 2). Both of the boron centers are tetra-coordinated, indicating sp³ hybridization. The B1-C1 (1.653(5) Å) and B2-C2 (1.671(5) Å) distances are significantly longer than the typical B-C single bond (1.59 Å). The long C1-C2 (1.550(4) Å) distance is an indication of a C(sp³)-C(sp³) single bond. There is a lengthening of the B1-N1 (1.588(5) Å) and B2-C3 (1.593(5) Å) bonds and a shortening of the C3-N1 (1.302(4) Å) bond, compared to

Ph

$$B$$

 CH_2
 $CH_$

Scheme 1 Reversible [4+2] cycloaddition reaction between 1 and ethylene.

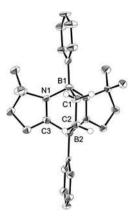


Fig. 2 Solid-state structure of **2**. Thermal ellipsoids were set at the 50% probability level. Hydrogen atoms except for those on the C1 and C2 atoms are omitted for clarity. Selected bond lengths [Å] and angles [$^{\circ}$]: B1-C1 1.653(5), B1-N1 1.588(5), B2-C2 1.671(5), B2-C3 1.593(5), C1-C2 1.550(4), C3-N1 1.302(4); N1-B1-C1 104.0(3), B1-C1-C2 110.4(3), C1-C2-B2 113.3(3), C2-B2-C3 100.7(3).

those of $1.^{14}$ Compound 2 is stable at room temperature, both in the solid state and in solution. However, upon heating a C_6D_6 solution of 2 at 150 °C, a clean ring opening occurred, giving rise to 1 quantitatively. Note that the Diels–Alder reaction between benzene and ethylene as well as the retro Diels–Alder reaction have scarcely been described thus far, ¹⁵ despite the extensive application of the elementary reactions in organic synthesis. ¹⁶

Reaction of 1 with styrene derivatives

To examine the scope of the cycloaddition reaction, we employed styrene derivatives $3\mathbf{a}$ - \mathbf{e} as alkene substrates (Scheme 2). A slight excess (2.0 eq.) of styrene $3\mathbf{a}$ was added to a C_6D_6 solution of $\mathbf{1}$ in a J. Young NMR tube, and the reaction was monitored by NMR spectroscopy. This reaction was drastically slower than that of ethylene, with full conversion of $\mathbf{1}$ observed only after 12 h at room temperature. After the workup, $4\mathbf{a}$ was isolated as a white powder in 90% yield. In the ^{11}B NMR spectrum of $4\mathbf{a}$, two singlets appeared at -14.3 ppm and 0.8 ppm, which are comparable to those (-16.0 ppm and 1.6 ppm) of 2. X-ray diffraction analysis revealed the bicyclo[2.2.2] structure of $4\mathbf{a}$ and confirmed that the CH_2 and the CHPh carbons of $3\mathbf{a}$ selectively bind to the boron between two nitrogen atoms and

Scheme 2 Regio-selective [4 + 2] cycloaddition reactions between 1 and styrenes 3a-e.

Chemical Science Edge Article

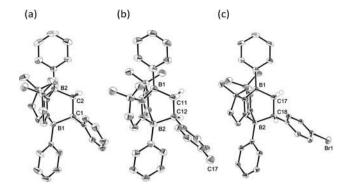


Fig. 3 Solid-state structures of 4a (a), 4b (b) and 4d (c). Thermal ellipsoids were set at the 50% probability level. Most of the hydrogen atoms are omitted for clarity.

the boron between two carbon atoms in 1, respectively (Fig. 3a). Remarkably, retro [4+2] cycloaddition of 4a was observed at ambient conditions. Thus, when isolated 4a was re-dissolved in C_6D_6 and the solution was kept at ambient temperature, partial regeneration of 1 and 3a was detected in the ¹H NMR spectrum. Meanwhile, the full conversion of 4a into 1 and 3a was confirmed upon heating the solution at 110 °C. Cyclization reactions of 1 with *para*-substituted styrene derivatives 3b-e also proceeded cleanly at room temperature, and the corresponding [4+2] cycloadducts 4b-e were obtained. Analogous to 4a, the bicyclo[2.2.2] structures of 4b and 4d formed via regioselective [4+2] cycloaddition were confirmed by X-ray diffraction studies (Fig. 3b and c). We also confirmed that 4b-e underwent retro [4+2] cycloaddition reactions at 110-150 °C, to afford 1 and 3b-e in 80-100% yields (see the ESI†).

Interestingly, we noted that the cyclization reaction proceeded faster with styrenes bearing an electron-withdrawing group under the same reaction conditions. Thus, while the reactions with 3a-c required more than 12 h for the full conversion into the cycloadducts 4a-c, the reactions with 3d and 3e completed within 6 h and 3 h, respectively. Indeed, the equilibrium constant for the reversible cycloaddition highly depends on the para-substituent of the styrene derivative (Table 1). To evaluate the substituent effect on the cycloaddition reaction, we checked the Hammett correlation for the reaction of 1 with 3a-e. The rate constants k were measured based on the conversion rate of 1 using its integral values in the ¹H NMR spectra (see the ESI†). Fig. 4 shows a linear correlation between $\log k$ and the substituent constants with ρ of +1.43, which is in line with the sensitivity of the cycloaddition reaction to the inductive effect of the substituents.

Computational study on reaction pathway

To gain insight into the reaction mechanism, pathways for the cycloaddition reaction between $\bf 1$ and styrene $\bf 3a$ were explored

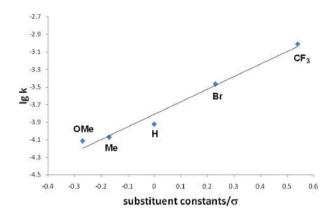


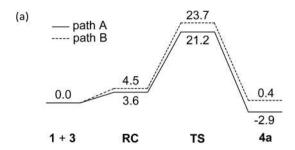
Fig. 4 Hammett plot for the reactions of 1 with *para*-substituted styrenes 3a-e in THF- d_8 at room temperature.

theoretically using DFT calculations at the M06-2X(SCRF, solvent = benzene)/def2-TZVP//M06-2X/6-31G* level of theory, where the M06-2X functional accounts for the dispersion effects.18 We attempted to obtain pathways for the concerted and stepwise mechanisms. However, only concerted pathways could be determined (Fig. 5a), which suggests that the reaction proceeds in a concerted fashion. We could determine two possible pathways for the concerted reaction, namely, a favored pathway (path A) leading to the experimentally observed product and a less favored pathway (path B). Stephan et al. demonstrated a stepwise activation of olefin with an intermolecular frustrated Lewis pair system.19 Thus, by employing a Lewis acidic borane tethered to a vinyl group through an alkyl chain, they experimentally confirmed that a unique boraneolefin van der Waals (vdW) complex was formed prior to nucleophilic attack by a Lewis base. In our system, a similar vdW interaction could not be observed at the stage of a reactant complex (RC). An important steric reason appears to be that the phenyl ring attached to the Lewis acidic boron atom in the N-B-N moiety is perpendicular to the diazadiborinine ring, and thus the phenyl ring hinders the full coordination of an olefin molecule onto the boron. Moreover, both Lewis acidic and Lewis basic boron centers are present in 1 and interact with each other in the 6π -system, which could allow the cooperative activation of olefin.

Consistent with the experimental observation, path A has a lower energy barrier. The computationally estimated activation parameters for the [4+2] cycloaddition process on path A $(\Delta H^{\ddagger}=6.6 \text{ kcal mol}^{-1}, \Delta S^{\ddagger}=-48.9 \text{ e.u.}, \Delta G^{\ddagger}_{(298)}=21.2 \text{ kcal mol}^{-1})$ agreed reasonably with the experimental values $(\Delta H^{\ddagger}=11.6\pm0.9 \text{ kcal mol}^{-1}, \Delta S^{\ddagger}=-37.6\pm3.0 \text{ e.u.}, \Delta G^{\ddagger}_{(298)}=22.8\pm1.8 \text{ kcal mol}^{-1})$. The reaction on path A was calculated as slightly exergonic, consistent with the fact that heating is necessary for the retro-conversion (Scheme 2). It is interesting to note that although the reaction is essentially concerted, the

Table 1	Fauilibrium	constants	(K)	at room temperature
1 able 1	Equilibrium	COHStarits	V/\4_1/	at 100111 terriperature

Styrene	3a	3 b	3 c	3 d	3e
K_{4-1}	1.148×10^{3}	0.601×10^{3}	0.457×10^3	8.741×10^{3}	2.011×10^4



Edge Article

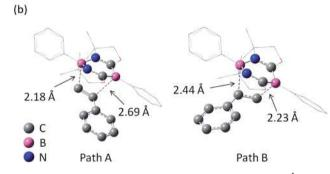


Fig. 5 (a) DFT-calculated free energy profiles (kcal mol $^{-1}$) for the proposed mechanism of the [4 + 2] cycloaddition reaction between 1 and ethylene. The optimized structures were obtained at the M06-2X/6-31G* level. The ΔG values in C $_6$ H $_6$ at 298 K were obtained from the M06-2X/6-31G* gas-phase harmonic frequencies and the energy in C $_6$ H $_6$ calculated with the def2-TZVP basis set. (b) Transition-state geometries.

transition state (TS) geometries shown in Fig. 5b suggest that the reaction is highly asynchronous. On path A, one of the two forming B-C bonds has a distance of 2.18 Å, whereas the other B-C bond is longer (2.69 Å). The same trend was also observed recently by Liu et al.20 The short distance of the former B-C bond reflects an efficient orbital interaction between the LUMO+3 of 1 and the HOMO of styrene 3a which has a large amplitude on the terminal carbon (Fig. 6). In addition to the orbital interaction, the effects of exchange and electrostatic interactions should play important roles in determining the regioselectivity. The exchange repulsion between the HOMOs of styrene 3a and 1 may be reduced in this asynchronous configuration, because the HOMO of 1 has a significant amplitude on the C-B-C moiety and the phenyl ring substituted on the boron atom. Furthermore, as shown in Fig. S4-2,† the boron atoms at the N-B-N and C-B-C moieties in 1 have positive (+0.35) and negative (-0.18) charges, respectively, whereas the terminal carbon (-0.39) in styrene 3a is more electronegative than the internal carbon (-0.12). Therefore, the TS for path B will feel a larger electrostatic repulsion. In terms of orbital interaction, path B should be favorable because it can form an efficient HOMO (1)-LUMO (3a) interaction (Fig. 6). However, the stabilization arising from this orbital interaction is outweighed by the above-mentioned repulsive effects. It is inferred that in addition to the repulsion at the reaction centers, the steric repulsion between the phenyl ring of 3a and the two dimethyl moieties (-CMe₂-) of 1 in the TS of path B may also contribute to the distinct regio-selectivity in this reaction (Fig. 5b).

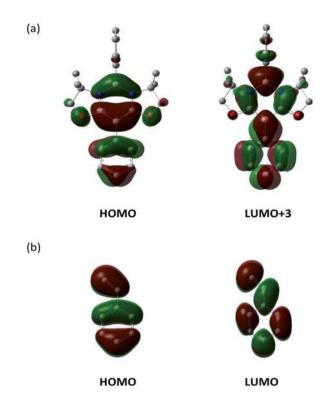
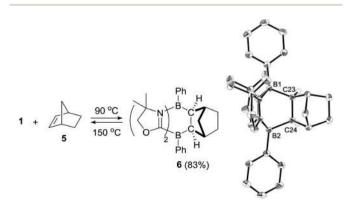


Fig. 6 Key frontier orbitals of 1 (a) and styrene 3a (b)

Reaction of 1 with norbornene

We also investigated the limitations of the substrate scope. Cyclization reactions of **1** with cyclic and acyclic internal alkenes such as **1,1**-bis(trimethylsilyl)ethene, *trans*-diphenylethene, cyclohexene, cyclohexadiene did not proceed even under heating conditions (r.t. \sim 150 °C), presumably because of steric hindrance. By contrast, the reaction of **1** with norbornene **5**, which features a strained bicyclic skeleton, underwent stereoselective [4 + 2] cycloaddition at 90 °C, and **6** was obtained as a solo product in 83% yield (Scheme 3). The stereoselectivity of the reaction originated probably from the fact that the steric hindrance of the CH₂ moiety is smaller than that of the CH₂CH₂ part of **5**. Retro-[4 + 2] cycloaddition of **6** proceeded thermally by heating at 150 °C, which cleanly reproduced **1** and **5**.



Scheme 3 Stereo-selective [4 + 2] cycloaddition reaction between 1 and norbornene 5 and its retro-conversion.

Conclusions

In summary, we have demonstrated a [4+2] cycloaddition reaction between 1 and ethylene which afforded the bicyclo[2.2.2] compound 2 at room temperature. We also showed regio-selective and stereo-selective [4+2] cycloadditions of 1 with styrene derivatives and norbornene, respectively. All of the cycloadducts underwent retro-[4+2] cycloaddition reactions that reproduced 1 and the corresponding alkenes quantitatively. Computational studies using DFT calculations showed that the transition state for the cycloaddition is concerted, but highly asynchronous, and provided explanations for the observed regioselectivity. Studies on the reversible cycloaddition of 1 with substrates featuring other unsaturated bonds, and its application²⁰ are currently under investigation in our laboratory.

Acknowledgements

We are grateful to Nanyang Technological University (NTU) and PSF/A*STAR (SERC 1321202066) of Singapore, for financial support. H. H. thanks the High Performance Computing Centre of NTU for computer resources.

Notes and references

- 1 (a) N. Winterton and G. J. Leigh, *Modern Coordination Chemistry: The Legacy of Joseph Chatt*, RSC, Cambridge, UK, 2002; (b) R. Jones, *Chem. Rev.*, 1968, **68**, 785–806.
- 2 (a) J. Chatt, L. A. Duncanson and L. M. Venanzi, *J. Chem. Soc.*, 1955, 4456–4460; (b) J. Chatt and L. A. Duncanson, *J. Chem. Soc.*, 1953, 2939–2947; (c) M. Dewar, *Bull. Soc. Chim. Fr.*, 1951, **18**, C79.
- 3 (a) W. C. Zeise, Poggendorff's Ann. Phys., 1837, 40, 234-252; (b)
 W. C. Zeise, Poggendorff's Ann. Phys., 1831, 21, 497-541; (c)
 W. C. Zeise, Poggendorff's Ann. Phys., 1827, 9, 632-633; (d)
 W. C. Zeise, Overs. K. Dan. Vidensk. Selsk. Forh., 1825, 13.
- 4 (a) A. Fürstner and P. W. Davies, *Angew. Chem., Int. Ed.*, 2007, **46**, 3410–3449; (b) G. Frenking and N. Fröhlich, *Chem. Rev.*, 2000, **100**, 717–774; (c) A. Dedieu, *Chem. Rev.*, 2000, **100**, 543–600.
- 5 (a) H. Braunschweig, R. D. Dewhurst, F. Hupp, M. Nutz, K. Radacki, C. W. Tate, A. Vargas and Q. Ye, Nature, 2015, 522, 327–330; (b) D. W. Stephan and G. Erker, Angew. Chem., Int. Ed., 2015, 54, 6400–6441; (c) D. W. Stephan, Acc. Chem. Res., 2015, 48, 306–316; (d) S. K. Mandal and H. W. Roesky, Acc. Chem. Res., 2012, 45, 298–307; (e) D. Martin, M. Soleilhavoup and G. Bertrand, Chem. Sci., 2011, 2, 389–399; (f) S. Yao, Y. Xiong and M. Driess, Organometallics, 2011, 30, 1748–1767; (g) P. P. Power, Acc. Chem. Res., 2011, 44, 627–637; (h) P. P. Power, Nature, 2010, 463, 171–177; (i) D. W. Stephan and G. Erker, Angew. Chem., Int. Ed., 2010, 49, 46–76.
- 6 (a) T. J. Hadlington, J. Li, M. Hermann, A. Davey, G. Frenking and C. Jones, *Organometallics*, 2015, 34, 3175–3185; (b)
 C. A. Caputo, Z. Zhu, Z. D. Brown, J. C. Fettinger and P. P. Power, *Chem. Commun.*, 2011, 47, 7506–7508; (c)
 S. Ishida, T. Iwamoto and M. Kira, *Heteroat. Chem.*, 2011,

- 22, 432–437; (d) J. S. Han, T. Sasamori, Y. Mizuhata and N. Tokitoh, J. Am. Chem. Soc., 2010, 132, 2546–2547; (e) R. Kinjo, M. Ichinohe, A. Sekiguchi, N. Takagi, M. Sumimoto and S. Nagase, J. Am. Chem. Soc., 2007, 129, 7766–7767; (f) J. S. J. McCahill, G. C. Welch and D. W. Stephan, Angew. Chem., Int. Ed., 2007, 46, 4968–4971; (g) N. Wiberg, S. K. Vasisht, G. Fischer and P. Z. Mayer, Z. Anorg. Allg. Chem., 2004, 630, 1823–1828; (h) T. Ohtaki and W. Ando, Organometallics, 1996, 15, 3103–3105.
- 7 (a) B.-H. Xu, K. Bussmann, R. Fröhlich, C. G. Daniliuc, J. G. Brandenburg, S. Grimme, G. Kehr and G. Erker, Organometallics, 2013, 32, 6745–6752; (b) S. Schwendemann, S. Oishi, S. Saito, R. Fröhlich, G. Kehr and G. Erker, Chem-Asian J., 2013, 8, 212–217; (c) B.-H. Xu, R. A. A. Yanez, H. Nakatsuka, M. Kitamura, R. Fröhlich, G. Kehr and G. Erker, Chem-Asian J., 2012, 7, 1347–1356; (d) M. A. Dureen, C. C. Brown and D. W. Stephan, Organometallics, 2010, 29, 6594–6607; (e) T. Voss, C. Chen, G. Kehr, E. Nauha, G. Erker and D. W. Stephan, Chem.-Eur. J., 2010, 16, 3005–3008; (f) J.-B. Sortais, T. Voss, G. Kehr, R. Fröhlich and G. Erker, Chem. Commun., 2009, 7417–7418.
- 8 (a) Y. Peng, B. D. Ellis, X. Wang, J. C. Fettinger and P. P. Power, *Science*, 2009, 325, 1668–1670. For reversible [1 + 2] cycloaddition between stannylene and alkyne, see: (b) L. R. Sita and R. D. Bickerstaff, *J. Am. Chem. Soc.*, 1988, 110, 5208–5209.
- 9 R. Rodriguez, D. Gau, T. Kato, N. Saffon-Merceron, A. D. Cózar, F. P. Cossío and A. Baceiredo, *Angew. Chem., Int. Ed.*, 2011, **50**, 10414–10416.
- 10 F. Lips, J. C. Fettinger, A. Mansikkamäki, H. M. Tuononen and P. P. Power, *J. Am. Chem. Soc.*, 2014, **136**, 634–637.
- 11 T. Sasamori, T. Sugahara, T. Agou, K. Sugamata, J.-D. Guo, S. Nagase and N. Tokitoh, *Chem. Sci.*, 2015, 6, 5526–5530.
- 12 C. E. Radzewich, M. P. Coles and R. F. Jordan, *J. Am. Chem. Soc.*, 1998, **120**, 9384–9385.
- 13 For recent reports on reversible [4+2] reaction with activated olefins, see (references are therein):(a) R. J. Burford, B. Li, M. Vasiliu, D. A. Dixon and S.-Y. Liu, *Angew. Chem., Int. Ed.*, 2015, **54**, 7823–7827; (b) A. K. H. Hirsch, P. Reutenauer, M. L. Moignan, S. Ulrich, P. J. Boul, J. M. Harrowfield, P. D. Jarowski and J.-M. Lehn, *Chem.–Eur. J.*, 2014, **20**, 1073–1080; (c) S. Kotha and S. Banerjee, *RSC Adv.*, 2013, **3**, 7642–7666; (d) J. Chen, Z. Bajko, J. W. Kampf and A. J. Ashe, *Organometallics*, 2007, **26**, 1563–1564.
- 14 (a) D. Wu, L. Kong, Y. Li, R. Ganguly and R. Kinjo, *Nat. Commun.*, 2015, 6, 7340; (b) J. Böhnke, H. Braunschweig, T. Dellermann, W. C. Ewing, T. Kramer, I. Krummenacher and A. Vargas, *Angew. Chem., Int. Ed.*, 2015, 54, 4469–4473; (c) L. Kong, R. Ganguly, Y. Li and R. Kinjo, *Chem. Sci.*, 2015, 6, 2893–2902; (d) L. Kong, Y. Li, R. Ganguly, D. Vidovic and R. Kinjo, *Angew. Chem., Int. Ed.*, 2014, 53, 9280–9283; (e) D. A. Ruiz, M. Melaimi and G. Bertrand, *Chem. Commun.*, 2014, 50, 7837–7839; (f) M. A. Celik, R. Sure, S. Klein, R. Kinjo, G. Bertrand and G. Frenking, *Chem.-Eur. J.*, 2012, 18, 5676–5692; (g) R. Kinjo,

Edge Article

B. Donnadieu, M. A. Celik, G. Frenking and G. Bertrand, *Science*, 2011, 333, 610-613.

- 15 (a) A. Talbot, D. Devarajan, S. J. Gustafson, I. Fernández, F. M. Bickelhaupt and D. H. Ess, J. Org. Chem., 2015, 80, 548–558; (b) J. J. Serrano-Pérez, F. d. Vleeschouwer, F. d. Proft, D. Mendive-Tapia, M. J. Bearpark and M. A. Robb, J. Org. Chem., 2013, 78, 1874–1886; (c) U. Streit and C. G. Bochet, Beilstein J. Org. Chem., 2011, 7, 525–542; (d) O. D. Lucchi and V. Lucchini, J. Chem. Soc., Chem. Commun., 1982, 7, 1105–1106; (e) K. E. Wilzbach and L. Kaplan, J. Am. Chem. Soc., 1971, 93, 2073–2074; (f) C. A. Grob, H. Kny and A. Gagneux, Helv. Chim. Acta, 1957, 40, 130–140.
- 16 (a) S. Kobayashi and K. A. Jørgensen, Cycloaddition Reactions in Organic Synthesis, Wiley-VCH, Weinheim, Germany, 2001;
 (b) S. Ma, Handbook of Cyclization Reaction, vol. 1 and 2, Wiley-VCH, Weinheim, Germany, 2009; (c) M. Juhl and

- D. Tanner, *Chem. Soc. Rev.*, 2009, 38, 2983–2992; (d)
 K. Takao, R. Munakata and K. Tadano, *Chem. Rev.*, 2005, 105, 4779–4807.
- 17 (a) J. H. Espenson, *Chemical Kinetics and Reaction Mechanisms*, McGraw-Hill, New York, 1995, 2nd edn, pp. 214–228; (b) L. P. Hammett, *J. Am. Chem. Soc.*, 1937, **59**, 96–103; (c) L. P. Hammett, *Chem. Rev.*, 1935, **17**, 125–136.
- 18 Details of the quantum chemical calculations are given in the ESI†
- 19 (a) X. Zhao and D. W. Stephan, J. Am. Chem. Soc., 2011, 133, 12448-12450, see also:; (b) Y. Guo and S. Li, Eur. J. Inorg. Chem., 2008, 2008, 2501-2505; (c) W. A. Herrebout and B. J. van der Veken, J. Am. Chem. Soc., 1997, 119, 10446-10454; (d) P. R. Jones, J. Org. Chem., 1972, 37, 1886-1889.
- 20 L. Liu, C. Chan, J. Zhu, C.-H. Cheng and Y. Zhao, *J. Org. Chem.*, 2015, **80**, 8790–8795.